

Product Installation Guidelines

Version 1, 28 March 2022, Page 1 of 3

CliniLever® CP-BS Hospital Wall Fixed Outlet 200 Reach

PRODUCT CODES

- 85149

SPECIFICATIONS

- The CliniLever[®] product range is primarily used for hand washing applications in medical facilities, hospitals, aged care facilities, schools and in-home care.
- CliniLever[®] products provide state of the art features to comply with the latest healthcare guidelines.

WaterMark

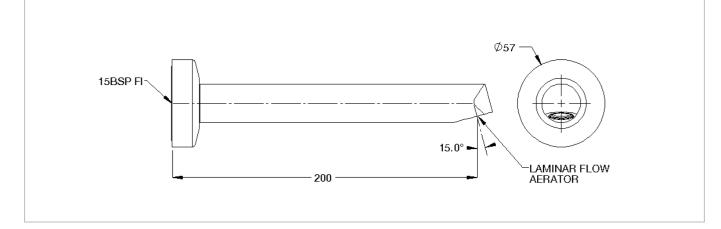
AS/NZS 3718 Lic, WMKA0034 SAI Global

- Robust construction for long life.
- Low maintenance.
- Laminar flow.
- Finished in bright chrome plate for easy cleaning and durability.

IMPORTANT: All CliniLever[®] healthcare taps are tested in accordance with AS/NZS 3718 and leave our premises in good working order.

TECHNICAL DATA			
Inlet		1/2" BSP – Female	
Outlet		Laminar Flow Aerator	
Headwork		N/A	
	Min	50	
Working Pressure Range (kPa)	Max	500	
	Min	5	
Working Temperature Range (°C)	Max	80	
Nominal Flow Rate (LPM)		5.13	
Finish		Chrome	
NOTE: Galvin Engineering continually strive to improve their proc notice.	lucts. Sp	ecifications may change without	

DIMENSIONS



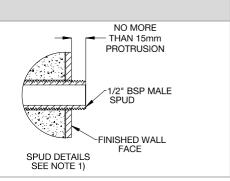
PRE-INSTALLATION

MOUNTING DETAILS

Wall Spud – Wall spud must be $\frac{1}{2}$ " BSP MI and protrude from the finished wall by no more than 15mm

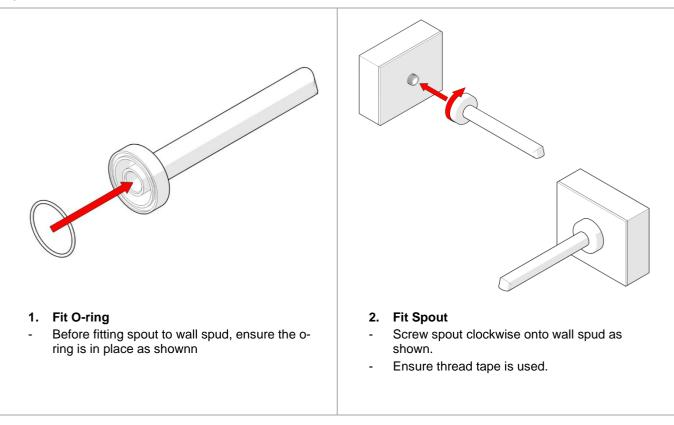
Note: In some situations, a male thread connection on the tap may be more suited. If so, please contact us on 1300 514 074

Note: Before installation, all lines must be flushed. We recommend that a line strainer be installed prior to taps to eliminate any foreign material.



INSTALLATION

INSTALLATION COMPLIANCE: Galvin Engineering products must be installed in accordance with these installation instructions and in accordance with AS/NZS 3500, the PCA and your local regulatory requirements. Water and/or electrical supply conditions must also comply to the applicable national and/or state standards. Failing to comply with these provisions shall void the product warranty and may affect the performance of the product.



TROUBLESHOOTING

PROBLEM	CAUSE	RECTIFICATION	
Inconsistent flow	Blocked aerator Blocked top assembly	Remove aerator and clean Remove top assembly and clean	
Water is not flowing from the tap	Water is turned off	Turn on the water	
Continuous flow	Top assembly loose or internally obstructed or damaged	Remove top assembly, clean with water and replace if required	

WARRANTY

The warranty set forth herein is given expressly and is the only warranty given by the Galvin Engineering Pty Ltd. With respect to the product, Galvin Engineering Pty Ltd makes no other warranties, express or implied. Galvin Engineering Pty. Ltd. hereby specifically disclaims all other warranties, express or implied, including but not limited to the implied warranties of merchantability and fitness for a particular purpose.

Galvin Engineering Pty Ltd products are covered under our manufacturer's warranty available for download from www.galvinengineering.com.au Galvin Engineering Pty Ltd expressly warrants that the product is free from operational defects in workmanship and materials for the warranty period as shown on the schedule in the manufacturer's warranty. During the warranty period, Galvin Engineering will replace or repair any defective products manufactured by Galvin Engineering without charge, so long as the terms of the Manufacturer's warranty are complied with.

The remedy described in the first paragraph of this warranty shall constitute the sole and exclusive remedy for breach of warranty, and Galvin Engineering Pty Ltd shall not be responsible for any incidental, special or consequential damages, including without limitation, lost profits or the cost of repairing or replacing other property which is damaged if this product does not work properly, other costs resulting from labour charges, delays, vandalism, negligence, fouling caused by foreign material, damage from adverse water conditions, chemical, electrical or any other circumstances over which Galvin Engineering has no control. This warranty shall be invalidated by any abuse, misuse, misapplication, improper installation or improper maintenance or alteration of the product.

